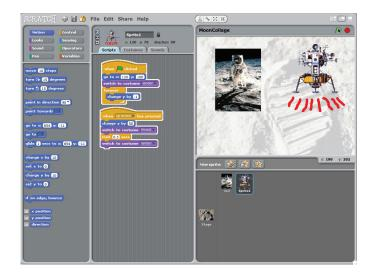

INTERACTIVE COLLAGE



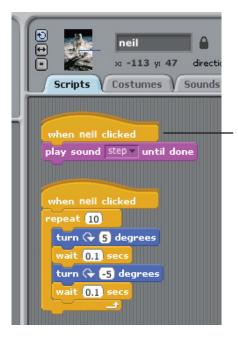
How can you combine interesting images and sounds to make an interactive collage?

STEP BY STEP...

1. Add a sprite

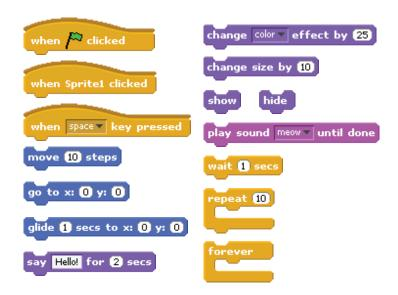


2. Make it interactive



make your sprite interactive by adding scripts that have the sprite respond to clicks, key presses, and more

BLOCKS TO PLAY WITH...



OTHER THINGS TO TRY...

Try adding a background image to your interactive collage, by exploring the stage.

Try posting your interactive collage to the Scratch online community. http://scratch.mit.edu

Try giving feedback on the interactive collage activity on ScratchEd. http://scratched.media.mit.edu